**Product Catalogue** 

# goSmarter. goCabinets.

Online Cabinetry Ordering System for Cabinet Makers & Builders



www.goCabinets.com.au

## How goCabinets works in six easy steps

#### STEP 1

Register to become a member

Sign up for **free** and get instant access at **gocabinets.com.au** 

#### **STEP 3** Generate quotes, instantly!

See pricing from the local manufacturer that will be making your job. Easily quote jobs for your clients.

#### STEP 5

#### Track jobs with real time project notifications

Track the progress of your job from your computer, tablet or mobile. Receive real time updates.



#### **STEP 2**

### Open a new job and enter project details

Enter your job from the huge range of components and customise colours, dimensions and materials.



#### STEP 4

## Submit projects with one click

Once your job is approved by you and your client, just hit 'submit' to get it manufactured.

#### STEP 6

#### Delivered on-site, ready to install

goCabinets gives you the flexibility to have your job delivered directly to the site, or for you to organise pick up.


### No fees – EVER! Send projects in 1 click Support local business Access top machinery

Instant quotes All your jobs in 1 place Flexibility to suit you Help desk support

### Customisable, quality cabinets with goCabinets. Using brands you **know** and **trust**:







## Index

#### **Base Cabinets** Applied Panels / Fillers Open Base Units Door Base Units Drawer Base Units Corner Base Units Under Base Oven Units 6 Applied Panels / Fillers Open Upper Units 6 Door Upper Units 6 6 Corner Upper Units Aventos System Units Rangehood Units Tall Cabinets Applied Panels / Fillers 8 8 **Open Tall Units** Appliance Units 8 Door Tall Units 9 9 Corner Tall Units **Broom Units** 9 Wall Oven Units 10 Fridge Units 10 **Robe Units** Robe Drawer Units 11 Applied Panels / Fillers 12 Door Pantry Units 12 **Corner Pantry Units**

goCabinets


**Bin Units** 

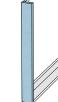
## **Base Cabinets**

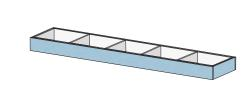
Begin your ordering from the ground up with our Base Cabinets.

### Applied Panels / Fillers









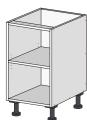
Base Applied Panel

Base Filler

**Base Filler Vermin Parts** 

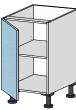


### **Open Base Units**



**Open Base Carcase** 

### **Door Base Units**



Base Door\*



System 3 2



**Open Base** 

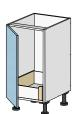


**Base Winerack** 

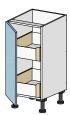




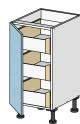
Base Pair of Doors



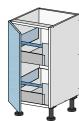
**Base Standard** Inner Drawer\*



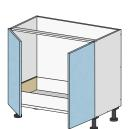
Base 2 Standard Inner Drawers\*



Base 3 Standard Inner Drawers\*



Base 2 Executive Inner Drawers\*



Base Pull Out

Base Pair 1 Standard Inner Drawer



Base Pair 1 Executive Inner Drawer



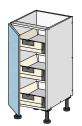
Base Pair 2 Standard Inner Drawers



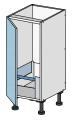
Base Pair 2 Executive Inner Drawers



Base Pair 3 Standard Inner Drawers



Base 3 Executive Inner Drawers\*

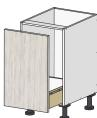


Base 1 Executive Inner Drawer\*

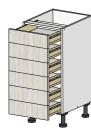


Base Pair 3 Executive Inner Drawers

#### **Drawer Base Units**







Base Drawers 6



Base Drawers 2



Base Drawers 3



Base Pair Doors Drawer



Base Drawers 4



Base Drawers 5



VauthSagel Oil Tray Pull Out

### **Corner Base Units**



Base Corner\*



Base Door Drawer\*

Base Corner Pair



Base L Shape 3 Door\*





Base Ls 3 Drawers



Base Ls 4 Drawer



Base Return Door\*



Base Return Pair Doors



Base L Shape\*

Base Wari Corner\*

**Under Bench Oven Units** 



Base Oven



Base 600x600 Oven



Base 600x600 **Oven Drawer** 



Base Oven 2 Drawer



Base Oven


3 Drawer

**Base Microwave** Drawer

## **Upper Cabinets**

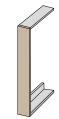
goCabinets offers a range of upper cabinets to ensure your client's storage needs are covered.

#### **Applied Panels / Fillers**

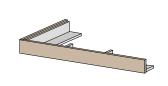




Upper Filler

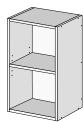


Upper Filler Vermin Parts



Bulkhead

### **Open Upper Units**

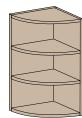


Panel

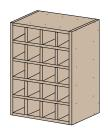








Open Upper Radius^



Upper Winerack

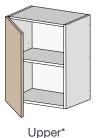
Open Upper Carcase

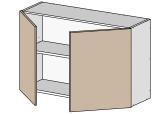
Carcase Upper System 3 2

Open Upper

Open Upper Clip^





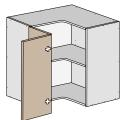


Upper Pair

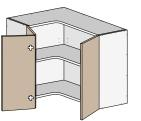


Upper Top Hang

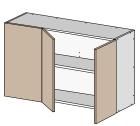
### **Corner Upper Units**



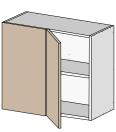
Upper L Shape\*



Upper L Shape 3 Door\*

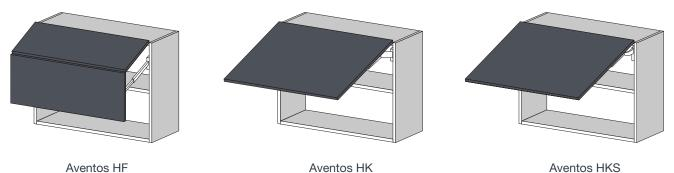


Upper Return Pair Door\*

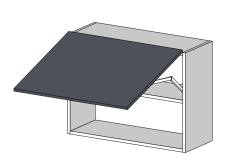


Upper Return Door\*

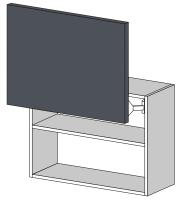
#### Aventos System Units



Aventos HKS



Aventos HKSX



Aventos HL



Aventos HS

#### **Rangehood Units**



Upper Rangehood Full Vented\*



Upper Rangehood Full Vented Pair of Doors

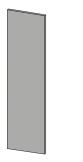



Upper Rangehood Recirculating

## **Tall Cabinets**

Increase the amount of storage within your client's home or office with our tall cabinets range.

### **Applied Panels / Fillers**



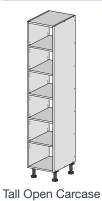


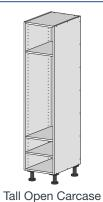
Tall Applied Panel

Tall Filler

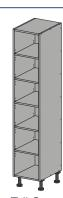
Tall Filler Vermin Parts

### **Open Tall Units**







32



Tall Open



Tall Open No Bottom



Tall Winerack

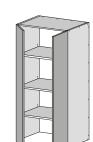
### Appliance Units



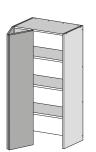
Appliance Open



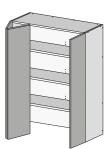
Appliance\*



Appliance Pair\*



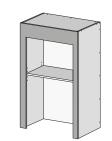
Appliance Bifold\*



Appliance Bifold & Door\*



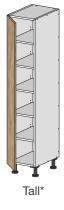
Appliance Bifold Pair

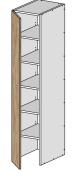


Appliance Roll Up Door

#### **Door Tall Units**

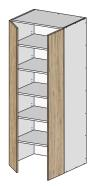






Tall No Bottom\*

Tall Pair

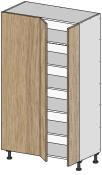


Tall Pair No Bottom

#### **Corner Tall Units**



Tall Return No Bottom\*



Tall Return Pair\*

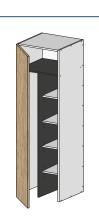


Tall Return Pair No Bottom\*

#### **Broom Units**



Broom\*



Broom No Bottom\*

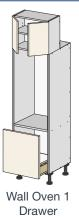


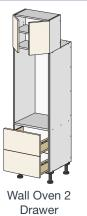
Broom Pair

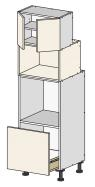


Broom Pair No Bottom

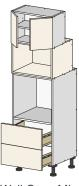
#### Wall Oven Units





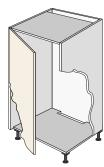


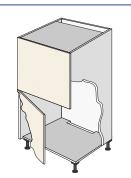
Wall Oven Micro 1 Drawer



Wall Oven Micro 2 Drawer

#### Fridge Units

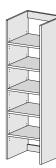




Generic Fridge\*

Generic Fridge Split Door\*


#### **Robe Units**



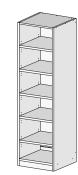
Robe Adjustable Shelves



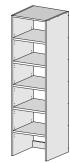
Robe Shelves Plus Back, Top and Bottom



Robe Fixed Shelves



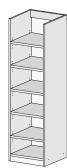
Robe Shelves Plus Top and Bottom



Robe Shelves and Top



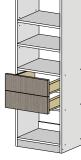
Robe Shelves Plus Back and Bottom



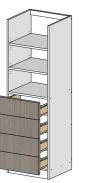
Robe Shelves Plus Bottom

#### **Robe Drawer Units**





Robe 2 Drawers and Shelves and No Top



and Shelves

and Top

Robe 4 Drawers and Shelves No Top



Robe 5 Drawers and Shelves and Top



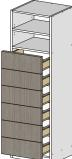
Robe 3 Drawers and Shelves and Top



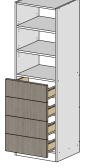
Robe 5 Drawers and Shelves No Top



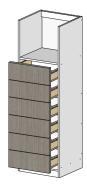
Robe 3 Drawers and Shelves **No** Top



Robe 6 Drawers and Shelves and Top



Robe 4 Drawers and Shelves and Top



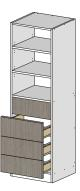
Robe 6 Drawers and Shelves No Top



Robe 2 Inset **Drawers Back** Shelves and Top



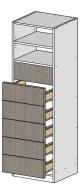
Robe 3 Inset **Drawers Back** Shelves and Top



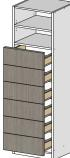
Robe 4 Inset **Drawers Back** Shelves and Top



Robe 5 Inset **Drawers Back** Shelves and Top



Robe 6 Inset **Drawers Back** Shelves and Top

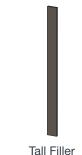


## **Pantry Cabinets**

goCabinets offers a range of Pantry Cabinets to suit any kitchen shape or size.

#### **Applied Panels / Fillers**







Tall Applied Panel

Tail T III

Tall Filler Vermin Parts

### Door Pantry Units<sup>#</sup>





Pantry 3 Standard Inner Drawers\*



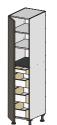
Pantry 3 Executive Inner Drawers\*




Pantry 3 Premium Inner Drawers\*



Pantry No Bottom\*




Pantry Left 4 Standard Inner Drawers\*



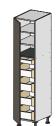
Pantry 4 Executive Inner Drawers\*



Pantry 4 Premium Inner Drawers\*



Pantry Pair




Pantry Left 5 Standard Inner Drawers\*




Pantry 5 Executive Inner Drawers\*



Pantry 5 Premium Inner Drawers\*




Pantry Pair No Bottom



Pantry Pair 3 Standard Inner Drawers



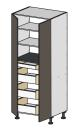
Pantry Pair 3 Executive Inner Drawers



Pantry Pair 3 Premium Inner Drawers



Pantry 2 Part



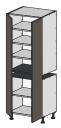
Pantry Pair 4 Standard Inner Drawers



Pantry Pair 4 Executive Inner Drawers



Pantry Pair 4 Premium Inner Drawers



Pantry 2 Part Pair



Pantry Pair 5 Standard Inner Drawers

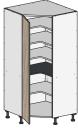


Pantry Pair 5 Executive Inner Drawers

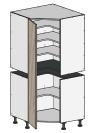


Pantry Pair 5 Premium Inner Drawers

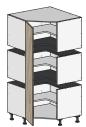
#### Corner Pantry Units<sup>#</sup>




Pantry Corner\*



Pantry Corner 2 Part\*



Pantry Corner 3 Part\*



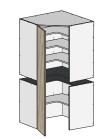
Pantry Return\*



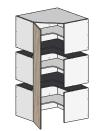
Pantry 2 Part Return\*



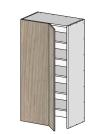
Pantry Corner No Bottom\*



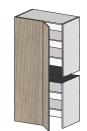
Pantry Corner 2 Part No Bottom\*



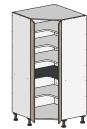
Pantry Corner 3 Part No Bottom\*



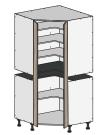
Pantry Return No Bottom\*



Pantry 2 Part Return No Bottom\*



Pantry Corner Pair



Pantry Corner 2 Part



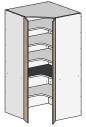
Pantry Corner 3 Part Pair



Pantry Pair Return\*



Pantry 2 Part Return Pair



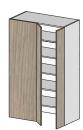
Pantry Corner Pair No Bottom



Pantry Corner 2 Part No Bottom



Pantry Corner 3 Part Pair No Bottom\*



Pantry Pair Return No Bottom\*



Pantry 2 Part Return Pair No Bottom\*

## **Bin Units**

Tough pull-out bin systems in a variety of sizes, with or without utility drawer. Includes carcase.



Base Bin WBPB4560 with Inner Drawer



Base Bin WBPB5064



Base Bin WBPB4564



Base Bin WBPB6060 with Inner Drawer

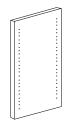


Base Bin WBPB5040 with Inner Drawer



Base Bin WBPB6084

## Component



Panel Adjustable Holes



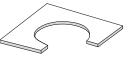
L shape panel



Inner Drawer Components



Door



Key Shape Panel



KickLength Brushed Aluminium



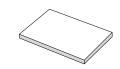
U Shape Shelf



KickLength



KickLength Brushed Stainless



Manual Panel Interior



Manual Panel Exterior



#### goCabinets is a FREE ordering system that allows trade professionals to quote and order cabinets in real time. In one click, send your orders direct to your local hand selected CNC manufacturer. Have your projects delivered on-site, cut-to-size and ready to install. Become a member and discover how goCabinets will streamline your business.

## goCabinets

www.goCabinets.com.au info@goCabinets.com.au 03 5254 3274

